

Formatting Instructions

Using the Contribution Template

Use these instructions to fill out the Contribution Template. If you experience a file error, it can usually be resolved by ensuring the formatting in your MS EXCEL file conforms to these instructions. If you continue to experience issues, contact Client Services for support.

Naming Standards

The file name you use will depend on how you plan to submit your file to the Program.

Uploading a .CSV file in the Employer Portal

If you plan to upload your file to the Employer Portal, you can name your file however you would like. Here is a suggested approach:

<Program Name>_<File Name>_<Date Created>.csv

Fields	Notes
Program Name	The name of the retirement savings program
File Name	The name of your information file
Date Created	The date you upload your file to the Employer Portal
.csv	Save your EXCEL file as a .csv file.

Example: ILSC_SouthwestBranch_10222023.csv

Sending a file via File Transfer Protocol (FTP)

If you plan to submit your file by FTP, you must use this naming standard:

<Program>_<EIN>_<EmployeeDeduction/9X>_ASTRO_ExcelFmt_YYYYMMDD_HHMMSS_<sequence>_<Client specified>.csv

Fields	Notes
Program	The two digit state code. CA or IL
EIN/BIN	Employer's federal identification number.
Employee Deduction	A string that identifies it as a contribution file. Valid values: <ul style="list-style-type: none">EmployeeDeduction9X
ASTRO	A string that is a reference to the internal name we use to reference our system.
ExcelFmt	The type of file you are sending. This indicates this file is of type CSV. Can be created by using "Save As" in an MS Excel file
Sequence	A number used to make the file unique. This must be a minimum of 4 digits in length and a maximum of 13 digits in length.
Client Specified	This field can contain anything that is useful to the sender of the file. This must be at least 1 digit in length.

Example: IL_97654321_EmployeeDeduction_ASTRO_ExcelFmt_20180205_100205_1002_B8766.csv

Need Assistance?



855-650-6914



clientservices@ilsecurechoice.com



Monday – Friday 8 a.m. – 8 p.m. CT


Formatting your Contribution Template File



Do not change the format of any cell in the spreadsheet. It is important that you enter the information as shown or your file will not be loaded correctly.

* = Required field

Excel Column	Notes						
<table><tr><th>A</th><th>B</th></tr><tr><td>Last name</td><td>First name</td></tr><tr><td>Public</td><td>John</td></tr></table>	A	B	Last name	First name	Public	John	Last Name & First Name Enter the first and last names separately in their designated columns.
A	B						
Last name	First name						
Public	John						
<table><tr><th>C</th></tr><tr><td>SSN</td></tr><tr><td>111633632</td></tr><tr><td>444-84-6366</td></tr><tr><td>888-44-111</td></tr></table>	C	SSN	111633632	444-84-6366	888-44-111	SSN/ITIN* SSN/ITN is a required field and must be 9 digits <ul style="list-style-type: none">Format must be ##### or ###-##-####Each SSN in the upload file must match an SSN in the payroll list. <u>Example:</u> 123456789 123-45-6789	
C							
SSN							
111633632							
444-84-6366							
888-44-111							
<table><tr><th>D</th></tr><tr><td>Contribution amount*</td></tr><tr><td>52.30</td></tr><tr><td>17.98</td></tr><tr><td>0.00</td></tr></table>	D	Contribution amount*	52.30	17.98	0.00	Contribution Amount* <ul style="list-style-type: none">Contribution amount is required.Dollar amount must be in nn.nn format. Do not include the dollar sign (\$).0.00 is a valid amountContribution amount must be a valid decimal greater than or equal to 0. <u>Example:</u> 104.82 2.53 31.00	
D							
Contribution amount*							
52.30							
17.98							
0.00							
<table><tr><th>E</th></tr><tr><td>External Payroll ID</td></tr><tr><td>4GT557YMN</td></tr><tr><td>4drpp67m332</td></tr><tr><td>4DgLn45r3e78s399</td></tr></table>	E	External Payroll ID	4GT557YMN	4drpp67m332	4DgLn45r3e78s399	External Payroll ID Entries must be no more than 25 alphanumeric characters and contain no spaces. <u>Example:</u> 1ZG553YT 1sypy7044d 1DRe35uq668L5	
E							
External Payroll ID							
4GT557YMN							
4drpp67m332							
4DgLn45r3e78s399							

Need Assistance?

 855-650-6914

 clientservices@ilsecurechoice.com  Monday – Friday 8 a.m. – 8 p.m. CT